# Optimal Design of Hierarchical Wavelet Networks for Time-series Forecasting

Yuehui Chen<sup>1</sup>, Bo Yang<sup>1</sup> and Ajith Abraham<sup>1,2</sup> \*

1- School of Information Science and Engineering Jinan University, Jinan 250022, P.R. China

2- IITA Professorship Program, School of Computer Science Chung-Ang University, Seoul, Republic of Korea

Abstract. The purpose of this study is to identify the Hierarchical Wavelet Neural Networks (HWNN) and select important input features for each sub-wavelet neural network automatically. Based on the predefined instruction/operator sets, a HWNN is created and evolved using tree-structure based Extended Compact Genetic Programming (ECGP), and the parameters are optimized by Differential Evolution (DE) algorithm. This framework also allows input variables selection. Empirical results on benchmark time-series approximation problems indicate that the proposed method is effective and efficient.

### 1 Introduction

There are three basic multilevel structures for hierarchical models, namely, incremental, aggregated and cascaded. Designing of these hierarchical models faces many difficulties including determination of the hierarchical structure, parameter identification and input variables selection for each sub-models. To investigate the hybrid technique further, a HWNN framework is proposed in this paper. Based on the pre-defined instruction/operator sets, a HWNN network can be created and evolved. HWNN allows input variables selection. In our previous studies, in order to optimize Flexible Neural Tree (FNT) the hierarchical structure was evolved using Probabilistic Incremental Program Evolution algorithm (PIPE) [1][2] and Ant Programming [3] with specific instructions. In this research, the hierarchical structure is evolved using the Extended Compact Genetic Programming, a tree-structure based evolutionary algorithm. The fine tuning of the parameters encoded in the structure is accomplished using Differential Evolution (DE) [4]. The proposed method interleaves both optimizations. Starting with random structures and corresponding parameters, it first tries to improve the structure and then as soon as an improved structure is found, it fine tunes its parameters. It then goes back to improving the structure again and, fine tunes the structure and parameters. This loop continues until a satisfactory solution is found or a time limit is reached. The novelty of this paper is in the usage of HWNN model for selecting the important variables and for improving the time-series forecasting problems.

 $<sup>^*{\</sup>rm This}$  research was partially supported by the Natural Science Foundation of China under grant No. 60573065, and the Provincial Science and Technology Development Program of Shandong under grant No. SDSP2004-0720-03.

## 2 Wavelet Neural Network

In terms of wavelet transformation theory, wavelets are expressed in the following form:

$$\Psi = \{\Psi_i = |\mathbf{a_i}|^{-\frac{1}{2}} \psi(\frac{\mathbf{x} - \mathbf{b_i}}{\mathbf{a_i}}) : \mathbf{a_i}, \mathbf{b_i} \in \mathbb{R}^n, i \in \mathbb{Z}\},\tag{1}$$

where  $\mathbf{x} = (x_1, x_2, \dots, x_n)$ ,  $\mathbf{a_i} = (a_{i1}, a_{i2}, \dots, a_{in})$ ,  $\mathbf{b_i} = (b_{i1}, b_{i2}, \dots, b_{in})$  are a family of functions generated from one single function  $\psi(x)$  by the operation of dilation and translation.  $\psi(x)$ , which is localized in both the time space and the frequency space, is called a mother wavelet and the parameters  $a_i$  and  $b_i$  are named the scale and translation parameters and  $\mathbf{x}$  represents the inputs to the WNN model.

In the standard form of wavelet neural network, the output of a WNN is given by

$$f(x) = \sum_{i=1}^{M} \omega_i \Psi_i(x) = \sum_{i=1}^{M} \omega_i |a_i|^{-\frac{1}{2}} \psi(\frac{x - b_i}{a_i})$$
 (2)

where  $\psi_i$  is the wavelet activation function of *i*th unit of the hidden layer and  $\omega_i$  is the weight connecting the *i*th unit of the hidden layer to the output layer unit. Note that for the *n*-dimensional input space, the multivariate wavelet basis function can be calculated by the tensor product of *n* single wavelet basis functions as  $\psi(x) = \prod_{i=1}^n \psi(x_i)$ .

#### 3 Hierarchical Wavelet Neural Network

In order to generate and optimize a mutilevel HWNN model, a tree-structural representation is adopted. For generating the tree, a function set F and a terminal instruction set T are described as  $S = F \cup T = \{+_2, +_3, \ldots, +_N\} \cup \{x_1, \ldots, x_n\}$ , where  $+_i (i = 2, 3, \ldots, N)$  denote non-leaf nodes' instructions and taking i arguments.  $x_1, x_2, \ldots, x_n$  are leaf nodes' instructions and taking no other arguments. The output of a non-leaf node is calculated as a wavelet neural network model by Eqn.(2). From this point of view, the instruction  $+_i$  is also called a WNN operator with i inputs.

The WNN operator is shown in Figure 1 (left). In this research, the mother wavelet  $\psi(x) = -xexp(-\frac{x^2}{2})$  is used for both experiments, and the number of wavelet basis functions in hidden layer is same with the number of inputs, that is, m = n.

In the creation process of HWNN tree, if a nonterminal instruction, i.e.,  $+_i (i = 2, 3, 4, ..., N)$  is selected, i real values are randomly generated and used for representing the connection strength between the node  $+_i$  and its children. In addition,  $2 \times n^2$  adjustable parameters  $a_i$  and  $b_i$  are randomly created as dilation and translation parameters of the wavelet basis functions. The output of the node  $+_i$  can be calculated by using Eqn. (2). The overall output of HWNN tree can be computed from left to right by depth-first method, recursively.

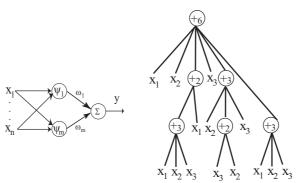


Fig. 1: A WNN operator (left), and a tree-structural representation of a HWNN with function instruction set  $F = \{+2, +3, +4, +5, +6\}$ , and terminal instruction set  $T = \{x_1, x_2, x_3\}$  (right)

## 3.1 Tree Structure Optimization.

Finding an optimal or near-optimal HWNN is formulated as a product of evolution. The Extended Compact Genetic Programming (ECGP) [6] is employed to find an optimal or near-optimal HWNN structure.

ECGP is a direct extension of ECGA to the tree representation which is based on the PIPE prototype tree. In ECGA, Marginal Product Models (MPMs) are used to model the interaction among genes, represented as random variables, given a population of Genetic Algorithm individuals. MPMs are represented as measures of marginal distributions on partitions of random variables. ECGP is based on the PIPE prototype tree, and thus each node in the prototype tree is a random variable. ECGP decomposes or partitions the prototype tree into sub-trees, and the MPM factorises the joint probability of all nodes of the prototype tree, to a product of marginal distributions on a partition of its sub-trees. A greedy search heuristic is used to find an optimal MPM mode under the framework of minimum encoding inference. ECGP can represent the probability distribution for more than one node at a time. Thus, it extends PIPE in that the interactions among multiple nodes are considered.

#### 3.2 Parameter Optimization with DE algorithm

The DE algorithm was first introduced by Storn and Price in 1995 [4] [5]. It resembles the structure of an evolutionary algorithm (EA), but differs from traditional EAs in its generation of new candidate solutions and by its use of a 'greedy' selection scheme. DE works as follows: First, all individuals are randomly initialized and evaluated using the fitness function provided. Afterwards, the following process will be executed as long as the termination condition is not fulfilled: For each individual in the population, an offspring is created using the weighted difference of parent solutions. The offspring replaces the parent if it is fitter. Otherwise, the parent survives and is passed on to the next iteration of the algorithm. In generation k, we denote the population members by  $x_1^k$ ,  $x_2^k$ ,

 $\dots, x_N^k$ . The DE algorithm is given as follows [5]:

- 1) Set k = 0, and randomly generate N points  $x_1^0, x_2^0, \ldots, x_N^0$  from search space to form an initial population;
- 2) For each point  $x_i^k (1 \le i \le N)$ , execute the DE offspring generation scheme to generate an offspring  $x_i^{(k+1)}$ ;
- 3) If the given stop criteria is not met, set k = k + 1, goto step 2).

The DE offspring generation approach used is given as follows,

- 1) Choose one point  $x_d$  randomly such that  $f(x_d) \leq f(x_i^k)$ , another two points  $x_b, x_c$  randomly from the current population and a subset  $S = \{j_1, \ldots, j_m\}$  of the index set  $\{1, \ldots, n\}$ , while m < n and all  $j_i$  mutually different;
- 2) Generate a trial point  $u = (u_1, u_2, ..., u_n)$  as follows: **DE Mutation.** Generate a temporary point z as follows,

$$z = (F + 0.5)x_d + (F - 0.5)x_i + F(x_b - x_c);$$
(3)

Where F is a give control parameter;

**DE Crossover.** for  $j \in S$ ,  $u_j$  is chosen to be  $z_j$ ; otherwise  $u_j$  is chosen a to be  $(x_i^k)_j$ ;

3) If  $f(u) \le f(x_i^k)$ , set  $x_i^{k+1} = u$ ; otherwise, set  $x_i^{k+1} = x_i^k$ .

## 3.3 Procedure of the general learning algorithm.

The general learning procedure for constructing the HWNN network can be described as follows.

- 1) Create an initial population randomly (HWNN trees and its corresponding parameters);
- 2) Structure optimization is achieved by using ECGP algorithm;
- 3) If a better structure is found, then go to step 4), otherwise go to step 2);
- 4) Parameter optimization is achieved by the DE algorithm as described in subsection 2. In this stage, the architecture of HWNN model is fixed, and it is the best tree developed during the end of run of the structure search. The parameters (weights and flexible activation function parameters) encoded in the best tree formulates a particle.
- 5) If the maximum number of local search is reached, or no better parameter vector is found for a significantly long time then go to step 6); otherwise go to step 4);
- 6) If satisfactory solution is found, then the algorithm is stopped; otherwise go to step 2).

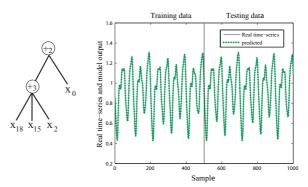


Fig. 2: The evolved architecture of HWNN model for Mackey-Glass timeseries(left), and the actual time series data, output of the evolved HWNN model and the prediction error(right).

#### 3.4 Variable Selection using HWNN Paradigms

It is often a difficult task to select important variables for a classification or regression problem, especially when the feature space is large. Conventional HWNN usually cannot do this. In the perspective of HWNN framework, the nature of model construction procedure allows the HWNN to identify important input features in building an HWNN model that is computationally efficient and effective. The mechanisms of input selection in the HWNN constructing procedure are as follows. (1) Initially the input variables are selected to formulate the HWNN model with same probabilities; (2) The variables which have more contribution to the objective function will be enhanced and have high opportunity to survive in the next generation by a evolutionary procedure; (3) The evolutionary operators i.e., crossover and mutation, provide a input selection method by which the HWNN should select appropriate variables automatically.

#### 4 Simulation studies

#### 4.1 Prediction of Mackey-Glass time-series

The chaotic Mackey-Glass differential delay equation is recognized as a benchmark problem that has been used and reported by a number of researchers for comparing the learning and generalization ability of different models. The mackey-Glass chaotic time series is generated from the following equation:

$$\frac{dx(t)}{dt} = \frac{ax(t-\tau)}{1+x^{10}(t-\tau)} - bx(t).$$
 (4)

Where  $\tau > 17$ , the equation shows chaotic behavior.

To make the comparison with the earlier works, we predicted x(t+6) by using the inputs variables x(t), x(t-1), ..., x(t-18). 1000 sample points were

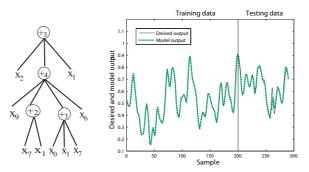


Fig. 3: The evolved structure of HWNN model Jenkins-Box data (left), and the actual time series data, output of the evolved HWNN model for training and test samples (right).

Model name and reference	Number of inuts	RMSE
FNT model (Case 1) [2]	4	0.0069
FNT model (Case 2) [2]	7	0.0027
HWNN model	4	0.0043

Table 1: Comparison of prediction error for Mackey-Glass time-series.

used in our study. The first 500 data pairs of the series were used as training data, while the remaining 500 were used to validate the model identified.

The used instruction sets to create an optimal HWNN model is  $S = F \cup T = \{+2, +3, +4\} \cup \{x_0, x_1, \dots, x_{18}\}$ . Where  $x_i (i = 0, 1, \dots, 18)$  denotes  $x(t), x(t-1), \dots x(t-18)$ .

After 12 generations of the evolution, an optimal HWNN model was obtained with RMSE 0.0045. The RMSE value for validation data set is 0.0043. The evolved HWNN is shown in Figure 2 (left). The actual time-series data, the output of HWNN model are shown in Figure 2 (right). From the evolved HWNN tree, it can be seen that the optimal inputs variables for constructing a HWNN model are: x(t), x(t-2), x(t-15) and x(t-18). A comparison result of different methods for forecasting Mackey-Glass data is shown in Table 1.

#### 4.2 Prediction of Jenkins-Box time-series

The gas furnace data (series J) of Box and Jenkins (1970) is well known and frequently used as a benchmark example for testing identification and prediction algorithms. The data set consists of 296 pairs of input-output measurements. The input u(t) is the gas flow into the furnace and the output y(t) is the  $CO_2$  concentration in outlet gas. The sampling interval is 9s. For this simulation, 10 inputs variables are used for constructing a HWNN model. The proper timelags for constructing a HWNN model are finally determined by an evolutionary

Model name and reference	Number of inuts	MSE
FNT model (case 1) [2]	2	0.00066
FNT model (case 2) [2]	7	0.00029
HWNN model	6	0.00025

Table 2: Comparison of prediction errors for the gas furnace data.

procedure.

The used instruction sets to create an optimal HWNN model is  $S = F \cup T = \{+2, \ldots, +4\} \cup \{x_0, x_1, \ldots, x_9\}$ . Where  $x_i (i = 0, 1, \ldots, 9)$  denotes y(t-1), y(t-2), y(t-3), y(t-4), and u(t-1), u(t-2), u(t-3), u(t-4), u(t-5) and u(t-6), respectively.

After 21 generations of evolution, the optimal HWNN model was obtained with MSE 0.00021. The MSE value for validation data set is 0.00025. The evolved HWNN is shown in Figure 3 (left) and the actual time-series, the HWNN model output and the prediction error is shown in Figure 3 (right). From the evolved HWNN tree, it can be seen that the optimal inputs variables for constructing a HWNN model are: u(t-3), u(t-4), u(t-6), y(t-1), y(t-2) and y(t-3). It should be noted that the HWNN model with proper selected input variables has accurate precision and good generalization ability. A comparison result for different methods for forecasting Jenkins-Box data is shown in Table 2. From the simulation results, it can be seen that the proposed HWNN model works well for approximating chaotic time series.

## 5 Conclusions

Based on a novel representation and computational model, a framework for evolving the HWNN was proposed in this paper. The hierarchical architecture and inputs selection method of the HWNN were accomplished using ECGP algorithm, and the free parameters embedded in the HWNN model were optimized using DE algorithm. Preliminary research results reveal that the evolved HWNN models are effective for function approximation problems. Our future works will concentrate on improving the convergence speed of the proposed method by parallel implementation of the algorithm and by applying the proposed approach for some real world applications.

#### References

- Y. Chen, B. Yang, and J. Dong, Nonlinear System Modeling via Optimal Design of Neural Trees, International Journal of Neural Systems, 14:125-137, 2004.
- [2] Y. Chen, B. Yang, J. Dong and A. Abraham, Time-series Forecasting using Flexible Neural Tree Model, *Information Science*, 174:219-235, 2005.
- [3] Y. Chen, B. Yang, J. Dong, Automatic Design of Hierarchical TS-FS Models using Ant Programming and PSO algorithm, In the Eleventh International Conference on Artificial Intelligence: Methodology, Systems, Applications, LNCS 3192, pages 285-294, 2004.

- [4] R. Storn, and K. Price, Differential evolution a simple and efficient adaptive scheme for global optimization over continuous spaces. Technical report, International Computer Science Institute, Berkley, 1995.
- [5] K. Price, Differential Evolution vs. the Functions of the 2nd ICEO. In proceedings of 1997 IEEE International Conference on Evolutionary Computation (ICEC'97), Indianapolis, USA, pages 153-157, 1997.
- [6] K. Sastry and D.E. Goldberg, Probabilistic model building and competent genetic programming, In R. L. Riolo and B. Worzel, editors, Genetic Programming Theory and Practise, pages 205-220, Kluwer, 2003.